



FOUNDER

Dorothy Maynor (1910-1996)

PRESIDENT EMERITUS

Betty Allen (1927-2009)

BOARD OF DIRECTORS

Charles J. Hamilton, Jr., Esq. Chairman

Janice Savin Williams Vice Chair & Secretary

Julian Johnson Treasurer

Rodney C. Adkins Mogolodi Bond Lisa Davis Lisa Diller Michelle Fizer-Peterson Dr. Henry Jarecki Scott Markowitz Gabriella E. Morris Luis R. Penalver David A. Picon Julie Rose Rona Sebastian **Alexander Smalls** Kenneth W. Taber Stephen S. Usher

PRESIDENT Eric G. Pryor

ARTISTIC DIRECTOR

Alfred Preisser

ADVISORY COUNCIL

Robert Levinson Chair Emeritus Alicia Adams

Deborah Berke Jason Berman Daniel Brewster Dr. Rev. Calvin O. Butts III Mary Schmidt Campbell Gordon J. Davis Brett Egan Katherine G. Farley Bruce Gordon Herbie Hancock Milton Irvin Keisha Sutton James Jeffrey Laikind Spike Lee Reynold Levy Rachel Allen Lovett Wynton Marsalis Julie Mehretu Jason Moran Arturo O'Farrill Phylicia Rashad Charlie Shorter Gina Torres Lana Woods



Life-long learning continues to be at the core of our organization, with exceptional arts training for the young and young-at-heart and accessibility for all children, regardless of income or prior training.

Thank you for taking this opportunity to learn more about Harlem School of the Arts. Life-long learning continues to be at the core of our organization, with exceptional arts training for the young and young-at-heart and accessibility for all children, regardless of income or prior training.

the accomplishments outlined in this report would not have been possible without the dedication of our Board of Directors, the brilliance and devotion of our faculty, the tireless work of our staff, the creative energy of our students and their families, and the sustained generosity of our donors. Thank you all for helping to make HSA shine.

Harlem School of the Arts is committed to leveling the playing field by empowering young people from across the cultural and socio-economic spectrum. Of the over 2,500 students who participate in our programs, over 73% are African American, Hispanic or Latinx, and our financial aid program allows students of all backgrounds to attend HSA and experience the transformative power of the arts. Further accomplishments include:

- HSA distributed over \$335,000 in financial aid and merit-based scholarships to qualifying students
- The 2017 fall Gala raised over \$1 million in funds.
- The launch of HSA's Summer Dance Intensive expanded the reach of our high-quality dance instruction
- The addition of **HSA Family Programs** brought 7,000 community members to the Herb Alpert Center for a variety of performances, workshops, and exhibitions.
- Our graduating seniors earned a 100% acceptance rate to colleges and universities such as NYU Tisch, University of Virginia, Berklee School of Music, and Cornell University, with many partial or full scholarship awards.

We invite you to enjoy all that Harlem School of the Arts has to offer, to share our mission with your friends, family, colleagues, and neighbors, and to take pride in our successes because they are your successes. We are dedicated to making the arts available to every child, today and moving forward – a future in the arts begins here, with us and with you.

Sincerely,

President

Chairman, HSA Board of Directors

Modes Manilland.

THE VISION

Harlem School of the Arts envisions a world where ALL children have access to a quality arts education, empowering them to become the creative thinkers and innovative leaders of tomorrow.



Dorothy Maynor

THE MISSION

Harlem School of the Arts enriches the lives of young people and their families through world-class training in and exposure to the arts across multiple disciplines in an environment that emphasizes rigorous training, stimulates creativity, builds self-confidence, and adds a dimension of beauty to their lives.



Betty Allei

THE **IMPACT**

A family-focused anchor in Upper Manhattan, Harlem School of the Arts ensures children of all ages and socio-economic levels have access to the power of the arts. In a climate of diminishing arts funding in the schools, HSA fills the void through its on-site courses at the Herb Alpert Center and off-site arts training in schools throughout New York City. HSA trains the creative thinkers and global citizens of tomorrow, while enriching and strengthening their community today.



Herb Alpert

A LEGACY OF ARTISTIC EXCELLENCE

Harlem School of the Arts was founded in 1964 by internationally acclaimed concert soprano Dorothy Maynor, inspired by her fervent belief that world-class training in the arts stimulates the child, strengthens the family and gives pride of ownership to the community. In May of 1979, HSA opened its state-of-the art 37,000 square foot, award-winning facility nestled at the base of historic Hamilton Heights. The facility was renamed the Herb Alpert Center in 2013, in recognition of a landmark gift from the legendary jazz trumpeter's Foundation.

Today, with 2,500 young people from across the greater New York Metropolitan area served annually, Harlem School of the Arts at the Herb Alpert Center is thriving. From its humble beginnings with 20 piano students in the basement of St. James Presbyterian Church, HSA has blossomed into an extraordinary cultural institution that has served more than 55,000 students over the last 53 years, many of whom directly credit Harlem School of the Arts with having changed their lives.


LOOKING AHEAD: HSA'S UPCOMING PUBLIC SPACE RENOVATION PROJECT

Thanks to the generous support of the Herb Alpert Foundation, HSA is undertaking a major renovation of its facility, beginning in FY18, to improve visibility and enhance visitor experience. This includes a new glass façade and entryway to increase curb appeal and transparency from the street, a redesigned main stairway and courtyard that will improve the flow and attractiveness of the space, and improvements to the courtyard and café.

OUR ALUMNI

BRANDON BROWN

Brandon was first introduced to his first violin at age 11 and it was love at first sight. His passion for the violin and help from his violin teacher, Ms. Pottigier, led him to a once in a lifetime opportunity to play for, the Grammy Award winning violinist, Joshua Bell. He attended Hoff-Barthelson Music School for a year before attending Julliard's MAP Program. It was at Julliard in his secondary piano class that Brandon met Mr. Scurlock who introduced him to HSA. Brandon's love for all that is music also led him to the world of vocals, and Ms. Yolanda Wyns (the Chair of Voice at HSA and HSA's Music Director) inspired him to create and perform his very own musical piece. Thanks to HSA he was able to play alongside Maria and Lucia Ahn of the well-known Ahn Trio, at Jazz in Lincoln Center. Most recently, Brandon appeared as a contestant on Season 12 of *NBC's The Voice*.





CALEB MCLAUGHLIN

Caleb is a native New Yorker whose career began on Broadway as the Young Simba in the musical *Disney's The Lion King*. While studying dance at The Harlem School of the Arts, under Aubrey Lynch, Caleb also began to fine-tune his acting skills. Since then, through his portrayal as Lucas Sinclair on *Stranger Things*, it is without a doubt that this rising star is well-beyond fine-tuning to becoming a full-fledged star. Recently, Caleb appeared in BET's biopic *The New Edition Story*, and in 2019 he will appear alongside fellow HSA alum Zazie Beetz in Steven Soderbergh's upcoming film, *High Flying Bird*.

ZAZIE BEETZ

Performing in community theaters and local stages since childhood, Zazie found her joy in grade school and grew up acting as a girl. A German-born New York native, Zazie was raised between Washington Heights and Berlin, speaking both German and English with her family at home. She received training from the Harlem School of the Arts and LaGuardia Arts Highschool, but took time to study French, feel fancy, and live in Paris during her time at Skidmore College. Theater continued to live alongside her love for language and travel, so upon graduating in 2013, she decided to muster up her courage and pursue a career in performing. Zazie is best known for her roles in FX's *Atlanta* and *Deadpool 2*. In 2016 she also appeared in the Netflix anthology series Easy. She will appear alongside fellow HSA alum Caleb McLaughlin in Steven Soderbergh's upcoming film, High Flying Bird.



OUR SUPPORTERS

Harlem School of the Arts is deeply grateful for the support of our donors, which made it possible for us to serve **1,800+** children in 2018. Through generous contributions from foundations, corporations, government agencies, and individual donors, we are able to keep our quality arts programming affordable for our community.

\$1,000,000 & Above

The Herb Alpert Foundation

\$250,000 and above

Ford Foundation

\$100,000 to \$249,999

The Anna-Maria and Stephen Kellen
Foundation
Arison Arts Foundation
Bloomberg Philanthropies
Donald A. Pels Charitable Trust
New York City Department of Cultural Affairs
New York State Council on the Arts
Robert and Mercedes Eichholz Foundation
Mr. and Mrs. Robert and Hope Smith

Steven & Alexandra Cohen Foundation

\$50,000 to \$99,999

Anonymous

Diana Moore Foundation
Falconwood Foundation
The Shubert Foundation, Inc.
Stavros Niarchos Foundation

Verizon

Mrs. Janice Savin Williams and Mr. Christopher J. Williams

\$25,000 to \$49,999

The Edwin Caplin Foundation
The Horace W. Goldsmith Foundation

Mr. Mark Grier

Harlem Community Development Corporation Herbert M. Citrin Charitable Foundation

Jaharis Family Foundation

The Leir Foundation

Mr. Jeremy Mindich

National Endowment for the Arts

\$10,000 to \$24,999

Mr. and Mrs. Rodney and Michelle Adkins Mr. Frank Ahimaz **American Express**

The Barker Welfare Foundation

Ms. Lisa Davis and Ms. Deborah Brennan

Delaware North Companies, Inc.

First Republic Bank

Ms. Tawana Tibbs and Mr. Bruce Gordon

The Gordon Parks Foundation

The Hyde and Watson Foundation

Imrey Studios LLC.

Joy of Giving Something, Inc.

The Keith Haring Foundation

Kramer Levin Naftalis & Frankel, LLP

The Laurie M. Tisch Illumination Fund

Mr. and Ms. Edward T. Lewis

Macy's & Bloomingdale's

Mr. Joseph Moretti and Ms. Maryanne Mecca

Morgan Stanley

The Neuberger Berman Foundation

Mr. and Mrs. Kevin and Jacqueline Nickelberry

Northern Trust

Palm West Restaurant

Mr. Luis R. Penalver and Ms. Elizabeth Davis

PepsiCo, Inc.

Proskauer Rose LLP

Ms. Julie Rose

The Rudin Foundation, Inc.

Standard General L.P.

Mr. Dmitri Stockton

Mrs. Carol Sutton-Lewis and

Mr. William M. Lewis, Jr.

Ms. Julie Taymor

The Beth M. Uffner Arts Fund

Thomas Schumacher Charitable Foundation

Mrs. Lu-Shawn Thompson

Tishman Speyer Properties, Inc.

Toyota Motor North America, Inc.

Mr. John Utendahl

\$5,000 to \$9,999

Ann and Gordon Getty Foundation
The ASCAP Foundation

Bayer Corporation

Mr. Mogolodi Bond

Ed Bradley Family Charitable Foundation Trust

Ms. Katherine Bradley

Ms. Sandra Buchanan-Hurse

Mr. and Mrs. Richard and Lisa Cashin

Columbia Community Service

Consolidated Edison Company of New York, Inc.

 $\operatorname{Mr.}$ and $\operatorname{Mrs.}$ James and Judith Dimon

The Garner-Glaser Foundation Inc

Goldman, Sachs & Co.

Mrs. Pamela Carlton and

Mr. Charles J. Hamilton, Jr., Esq.

The Isambard Kingdom Brunel Society (N.A.)

Mr. John Kim

Mr. Robert A. Levinson

Lexus of Route 10

Lizzie and Jonathan Tisch Family Foundation

Louis Armstrong Educational Foundation, Inc.

Mr. Thomas Maoli

Ms. Crystal McCrary and

Mr. Raymond J. McGuire

Ms. Julie Mehretu and Ms. Jessica Rankin

NChena LLP

Nellie Mae Education Foundation

New York Life Insurance Company

Mr. and Mrs. William and Suzanne Plotch

Mr. and Mrs. Howard and Karen Sanders

The Joelson Foundation

Mr. and Mrs. Lloyd Trotter

Viacom

Mr. and Mrs. Joe Walker

The Rob and Melani Walton Foundation

Nina and Ted Wells

Mr. Jaime Wright

\$2,500 to \$4,999

Ariel Investments, LLC
Mr. Alec Baldwin

Ms. Marcie N. Cleary

Clifford Chance

Ms. Malaak Compton-Rock

Dow Jones

Ms. Melissa M. Downing Ms. Marjorie Ellenbogen Mr. Charles Feldman

The Harkness Foundation for Dance, Inc.

Mr. David L. Harrington Mr. Julian Johnson Mr. and Mrs. Howard Klein

KPMG LLP

Mr. Christopher Kwabi

Ms. Christina Lewis Halpern and

Mr. Daniel Halpern Ms. Kristine Manoukian

Yolanda and Meredith Marshall

Dr. Gabriella Morris and Dr. Dennis Brownlee

NewsCorp

Ms. Gabrielle Page-Wilson

PPL Corporation

Ms. Jonelle Procope and Mr. Frederick Terrell

Mr. Scott Resnick Fiona and Eric Rudin

Mr. and Mrs. Steven R. Schnur Ms. Rona Sebastian and Mr. Mort Gleberman

Mr. and Mrs. Vincent and Lynne Toye Mrs. Naomi Winevrad Usher and Mr. Bruce

M. Usher

Ms. Yolanda Wyns

Ms. Judith Hannaway and Mr. Emad Zikry

\$1,000 to \$2,499

Mr. Ernest Abrahamson Ms. Anna R. Austin Ms. Yolanda Baker Blick Art Materials

Mr. and Mrs. Alvin and Terri Bowles Jr

Ms. Roxanne Brandt Mr. Charles Brenner

Manahattan Borough President Gale A. Brewer Dr. Carol L. Brown-Hageman and Mr. Ivan M.

Hageman

BRP Development Corporation Mr. and Mrs. Joseph Calabrisotto Mr. and Mrs. Keith Clinkscales

Ms. Tracey Collins

Mr. and Mrs. Peter J. Coolidge Mr. W. Don Cornwell and Ms. Saundra Williams Cornwell Mr. and Ms. Gordon Davis Mr. and Mrs. Carl A. De Brito Disney | ABC Television Group

Drucilla Cooper Memorial Fund

Eileen and Peter Lehrer Family Foundation, Inc.

Mr. Ezra Ezzard Ms. Barbara J. Fife Dr. Kenneth A. Forde

Frankfurt Kurnit Klein & Selz PC

Fraydun Foundation
Ms. Meg Friedman
Ms. Maria T. Galeno
Ms. Kristine Grigorian
Mr. and Mrs. Martin D. Gruss

Harlem Week

Ms. Simonne A. McDonald-Hewett and

Mr. Wayne M. Hewett InterAct for Change Mr. Zeljko Ivanek

Jefferson Awards Foundation
Mr. and Mrs. Tom and Sharon Jones

Mr. Christopher M. Keogh Mr. Fernando Lamas

The Leon and Toby Cooperman

Family Foundation

Lincoln Center for the Performing Arts

Mr. Lyle Logan Mr. Alexander Mager Mr. Scott A. Markowitz

The Marshall Frankel Foundation Mr. and Mrs. Robert McDuffie Mr. and Mrs. Richard L. Menschel Mr and Mrs.Richard and Jane Mescon

Mr. Laurence C. Morse and Ms. Pamela D. McKoin Ms. Maria E. Nascimento Ms. Yelena Nersesyan New York Community Trust

NYC & Company

The Offensend Family Foundation

Ms. Edith Oxfeld

Mr. and Mrs. William Pollak

The Prescott Fund for Children & Youth, Inc.

Prudential Financial Inc Ray Chew Entertainment Ms. Lynn Richardson Mr. Robert Rifkin Ms. Jana Shea

Silicon Valley Community Foundation Mr. and Mrs. Kenneth and Andrea Taber

The Debs Foundation

The Joseph C. and Esther Foster

Foundation, Inc.
Ms. Josie Thomas
Mr. Charles Tolbert
Wellfleet Foundation, Inc.

Ms. Cecily West Ms. Paula Whaley

\$500 to \$999

Ms. Margaret Anadu Ms. Nour Batyne Ms. Mariel Beauvoir Mrs. Patricia Blanchet Ms. Michelle Blankenship Ms. Amy Burchenal Dr. Sydney Butts

Mr. and Mrs. C. Edward Chaplin

Mr. Chuck Chaplin Ms. Ginger Chinn Classic Systems, Inc. Mr. Dallas S. Clement Jr

Ms. Lisa Diller Mr. Brett Egan Ms. Helen Ellis Ms. Gloria Fanchiang Ms. Barbara Fleischman Mr. Davis Frank

Ms. DeNora Getachew and Mr. Mark Getachew Mr. Algernon Grant Mr. Steven P. Henry and Mr. Philip Shneidman Mr. Nicholas T. Janssen Dr. Christopher Johnson Ms. Marika Kessler Mr. Jean Lamb

Mr. Jean Lamb Mr. Oskar Mann Ms. Rebecca Martin Mr. Barry Mayo Ms. Chaitanya Mehra

Mr. Marc Morial and Ms. Michelle Miller

Ms. Regina Nadelson Mr. Calvin Otis Ms. Julia Perry Hengst Ms. Danyale Price Ms. Juliette Pryor

Ms. Jane F. Safer

Mr. and Mrs. Ralph Santana

Mr. Darren Schluter
Mr. Michael Soss
Ms. Edith Van Slyck and
Mr. James Hammond
Ms. Caron Veazey
Ms. Jillian Williams

Mr. Alfred Woods

(7/1/2017 - 6/30/2018)

WHO WE SERVE

ON-SITE AT THE HERB ALPERT CENTER

CHILDREN'S ENRICHMENT PROGRAM (CEP)

provided classes at all levels in the four disciplines of music, theatre, visual arts, and dance to 1,393 children ages 2-18 who might not otherwise have had access to arts education, with 132 courses taught by 78 highly-skilled professional teaching artists.

• Asian: 3%

African-American/Black: 56%

• Hispanic/Latinx: 17%

White: 10%Other: 14%

1,393
students on-site

SUMMER PROGRAMS

ARTScape is HSA's summer arts camp offers three two-week sessions in July and August, consisting of arts instruction, performances, and field trips across NYC, Monday through Friday. A total of 160 campers ages 4-12 participated this year, enjoying activities in music, dance, theatre, and visual arts. Campers got to perform and exhibit their work in a culminating showcase and exhibition for family members and friends on the last Friday of each session.

HSA's FY18 **Summer Theatre Teen Intensive** provided students aged 12-17 with a rigorous four-week session where they worked with a team of professionals on physical preparation, voice and speech, writing and scene study, and ensemble work, culminating in an end-of-session performance.



HSA PREP AND PRE-PREP PROGRAM

offered conservatory-level arts training to 62 students between the ages of 10 and 18 in FY18. These students, who were selected by audition, received additional resources such as mentoring, life skills workshops, exposure to live performances and exhibitions, and high school and college application support and gained valuable experience performing and exhibiting their works at venues across New York City.

Graduating seniors had a 100% college acceptance rate in FY18, and went on to colleges and universities such as NYU Tisch, University of Virginia, Berklee Schoo of Music, and Cornell University.

K-5: **8%** 6-8: **32%** 9-12: **60%**

.. 100% college acceptance rate in FY18



EDUCATIONAL OUTREACH

Educational Outreach places experienced teaching artists in NYC schools, community centers, housing developments, and more, with a focus on multicultural arts education customized to meet each community's needs. During FY18, Harlem School of the Arts partnered with 6 schools and child service centers in New York City, serving 313 students grades K-12, offering courses in music, dance, theatre, and visual arts and extending HSA's work beyond its walls.

ADULT EDUCATION

Adult Classes at HSA offer the opportunity to experience the pure joy of engaging in the arts. Course offerings in FY18 included private music instruction as well as Instrumental Ensemble, dance courses in Ballet, theatre courses in Acting Scene Study and Musical Theatre as well as private coaching sessions, and a design class in Introductory Photoshop.



FAMILY PROGRAMS

In FY18, HSA engaged approximately 7,000 people through Family Programs onsite at HSA's Herb Alpert Center, as well as at one major off-site Dance Celebration. Mainstage productions at the HSA Theater included Majid Khaliq and Eric Brown; Shakespeare's "Macbeth" presented by the HSA Theatre Alliance; and the HSA Theatre Alliance's Jazzland. The ARTMakers Conversation Series, which was free and open to the public, paired cultural thinkers for lively discussions about the arts and artistic process. Other events included professional and student exhibitions in the HSA Gallery, and three Open Houses, inviting over 1,000 community members to meet faculty, observe class demonstrations, enjoy student performances, and learn more about HSA programs.





Whether laying a foundation for a beginner or helping a more advanced musician refine their technique, the HSA Music Department offers a rigorous introduction to the discipline of making music while instilling in each student a love of music as an art form. The music department offers private lessons, group and ensemble classes, workshops, and an active schedule of on- and off-site performances.

music highlights

- In partnership with Jazz for Young People On Tour, HSA presented a three-part concert series over the course of the school year -- Jazz and Democracy, Jazz and the Great Migration, and Jazz and Civil rights -- featuring performances by professional jazz musicians and narration discussing the historical significance of the music presented.
- FY18 saw the creation of a new recording studio and digital media lab at HSA, which provided students with the opportunity to perform and record their own music and engage with the latest digital technology.
- The Dorothy Maynor Singers had a busy December, performing live at Nasdaq's Facebook Live segment from Times Square (12/12/17), the ESPN Christmas Games on ABC (12/16/17), and on the NBA Countdown Open on ABC (12/25/17), a teaser segment which aired nationally before the holiday game between the Cleveland Cavaliers and the Golden State Warriors.



Dance offers instruction and performance opportunities for students of all levels, and is proudly one of six schools in the world accredited to offer a ballet program following the American Ballet Theatre's National Curriculum of classical ballet technique. In addition to its wide range of introductory classes, HSA Dance provides a rigorous training curriculum for pre-professional students that focus on a set curriculum of ballet and modern dance. In FY18, students performed onstage at the HSA Theatre, as well as in venues across NYC.

dance highlights

- In The second annual Winter Blaze (February 10 & 11) showcased the HSA Dance Ensemble and HSA Junior Dance Ensemble, featuring HSA Dance alumni and including special guest Jordan Hall, with choreography by Aubrey Lynch II, Resident Choregrapher Leyland Simmons, and special guest Terrance Diable.
- On March 18, 2018, the HSA Dance Ensemble performed at the annual Connecticut Ballet: Danbury Dance Initiative. Nine dancers travelled to Danbury and spent the day with dance students from ten Connecticut schools.
- Over 300 students performed in the HSA Dance Recital on June 10, 2018, at Hostos Center for Arts & Culture.



Whether a child is exploring theatre for the first time, or preparing for professional work or study, HSA offers something for them. More advanced students may join in the HSA Theatre Alliance, the department's student company, which performs regularly in the school's productions, gaining pre-professional experience and training.

theatre highlights

- In September, 2017, OBIE Award Winning actor, HSA alum, and Artist in Residence Chris Myers presented "INTERFEST", a free arts and ideas festival featuring interactive activities, panel discussions on various cultural and arts-centric, live poetry readings, topics, a dance party, and readings of two new plays.
- May 2018 HSA Theatre presented Jazzland in Concert, featuring the Dorothy Maynor Singers, HSA Dance Ensemble, and Junior Dance Ensemble
- 6/2/18 The Little Mermaid: Adapted from the original story by Hans Christian Anderson by 15-year-old HSA Theatre Alliance member Geneva Foster-Navarez, the company presented a staged reading as well as a full mainstage production of the play.



The Visual Arts Department at HSA believes in an organic creative process that develops and focuses the artistic energy of our students. As students progress through our curriculum, they hone their abilities and foster a serious understanding of the artistic process.

art & design highlights

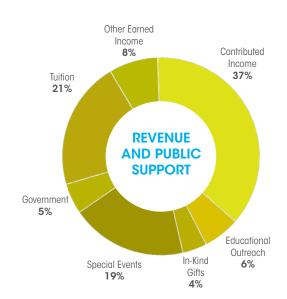
- The Romare Bearden Cinque Artist Series, presented over the course of the year in partnership with The Romare Bearden Foundation, featured artists Pepe Coronado, Deborah Jack, Carlos Martinez, and Xaviera Simmons, as well as Harlem gallery owners Sherman Edmiston and Elizabeth Dee. Each figure gave a lecture or participated in a panel discussion on their work and related topics.
- Beginning in March, HSA Art & Design Department and the National Association of Women Artists (NAWA) presented SHELTER, an exhibition featuring the work of women in painting, collage, sculpture, and mixed media.
- Art & Design students painted a piano at the Sing for Hope headquarters in March and April.
- The "Practice Makes Perfection: Translating Talent" Teacher and Student Summer Exhibition, which opened on June
 9, combined teacher and student work and explored how educators translate the passion of their artistic practice to the pupils they teach.

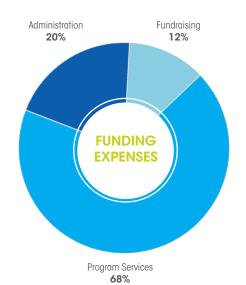
STATEMENTS OF FINANCIAL POSITION

AS OF JUNE 30, 2018 AND JUNE 30, 2017

THE HARLEM SCHOOL OF THE ARTS, INC. STATEMENTS OF FINANCIAL POSITION AS OF JUNE 30, 2018 AND JUNE 30, 2017

	6/30/18	6/30/17						
Assets								
Cook and cook conjugators	\$1,350,283	\$246,424						
Cash and cash equivalents Tuition receivable	\$1,350,283 27,988	\$246,424 8,075						
Government grants and other receivables	236,257	277,586						
Contributions and bequests receivable (Note 3)	146,747	78,000						
Prepaid expenses and other current assets	113,431	157,250						
Investments (Note 4)	2,729,042							
		2,673,831						
Property and equipment (net of accumulated depreciation) (Note 5)	2,154,079	1,934,679						
Total assets	\$6,757,827	\$5,375,845						
Liabilities and Net Assets								
Liabilities:								
Accounts payable and accrued expenses	\$69,246	\$82,565						
Accrued salaries and payroll taxes	136,523	159,230						
Deferred tuition	226,305	171,814						
Conditional contributions	34,470	104,900						
Loans payable (Note 6)	322,510	443,851						
Other liability (Note 7)	213,321	213,321						
Total liabilities	1,002,375	1,175,681						
Net assets:								
Unrestricted:	(4.000.00()	(4.464.505)						
Operations	(1,320,936)	(1,464,785)						
Capital fund	2,154,079	1,934,679						
Total unrestricted	833,143	469,894						
Temporarily restricted (Note 8)	1,806,611	614,572						
Permanently restricted (Note 9)	3,115,698	3,115,698						
Total net assets	5,755,452	4,200,164						
Total liabilities and net assets	\$6,757,827	\$5,375,845						





The attached notes and auditor's report are an integral part of these financial statements.

HSA's **tuition revenue only covers 40%** of what it takes to provide its students with high greatly subsidized and are set at the level that best serves the community. Twenty per assistance through financial aid; all of its students - the other 80% - benefit from the state of th

This means HSA depends on the generous public support of individuals and foundat each year in order to provide its much-needed artistic programs t

STATEMENTS OF ACTIVITIES

FOR THE YEAR ENDED JUNE 30, 2018

(with comparative totals for the year ended June 30, 2017)

THE HARLEM SCHOOL OF THE ARTS, INC. STATEMENT OF ACTIVITIES FOR THE YEAR ENDED JUNE 30, 2018

(With comparative totals for the year ended June 30, 2017)

Public support:		Unrestricted							
Public support:		Operations	Capital						
Special event income (net of expenses with a direct henefit to donors) (Note 11) 937,018 937,018 100,000 1,037,018 994,674 Total public support 2,459,542 0 2,459,542 1,629,683 0 4,089,225 2,645,320 Revenue: Contact of the contract of scholarships of \$337,200 and \$2275,000 1,081,147	Public support:		1				, ,		
Page					\$1,529,683				
Total public support	<u> </u>	362,900		362,900			362,900	203,053	
Revenue: Capable (1) (2) (2) (2) (2) (2) (2) (2) (2) (2) (2		027 010		027.010	100 000		1 027 019	004 674	
Revenue: Tuition and registration fees (net of scholarships of \$372,000 and \$275,000 in 2018 and 2017, respectively) 1,081,147 1,081,147 1,081,147 1,081,147 1,081,147 1,081,147 1,081,147 1,081,147 1,081,147 1,081,147 1,081,147 1,081,147 1,081,147 1,081,147 1,081,147 1,081,147 1,081,147 224,378 224,378 36,956 36,956 224,378 224,378 224,378 36,956 36,956 36,956 36,906 44,280 44,280 44,280 44,280 44,280 69,402 44,280 44,280 26,9743 269,743 190,000 724,273 11,400 190,000 26,0743 190,000 26,0743 190,000 26,0743 190,000 20,000 26,0743 190,000 20,	3.0								
Tuition and registration fees (net of scholarships of \$372,000 and \$275,000 and \$224,378 and \$	rotai public support	2,459,542		2,439,342	1,029,003		4,069,223	2,045,520	
Scholarships of \$372,000 and \$275,000 in 2018 and 2017, respectively) 1,081,147 1,081,147 1,081,147 1,082,000 (a) (a) (b) (b) (b) (b) (c) (c) (c) (c) (c) (c) (c) (c) (c) (c									
1018 and 2017, respectively 1,081,147 1,086,1845 1									
Relactation outreach 224,378 224,378 Relactation outreach 228,764 228,764 228,764 228,764 228,764 65,620 Admission income 44,280 44,280 44,280 44,280 44,280 110,000 120,101 120,101 74,273 11,6140 110,000 110,000 120,00	•	1 001 147		1 001 147			1 001 147	1.006.006	
Rental income 228,764 228,764 228,764 65,520 Admission income 44,280 44,280 69,402 Interest and dividend income 269,743 269,743 120,101 120,101 74,273 In-kind services 269,743 269,743 190,000 242,059 10 242,059 Other income 32,981 32,981 32,981 32,981 32,981 32,981 22,008 Net assets released from restrictions: Program 236,624 321,235 557,859 (57,859) 0 0 0 Total net assets released from restrictions: 273,624 321,235 557,859 (57,859) 0<	, ,								
Admission income 44,280 44,280 12,010 120,101 74,727 In-kind services 269,743 269,743 269,743 269,743 269,743 269,743 190,000 Other income 32,981 32,981 32,981 32,981 22,008 20 0									
Interest and dividend income 269,743 269,743 120,101 120									
Definition services 269,743 269,743 190,000 Donated building improvements 32,981 32,981 32,981 32,000 32,000 32,981 32,000		11,200			120.101				
Donated building improvements Other income 32,981 32,981 32,981 32,981 22,006 Total revenue 1,881,293 0 1,881,293 120,101 0 2,001,394 2,111,104 Net assets released from restrictions: Program 236,624 321,235 557,859 (557,859) 0 3,139,662 0		269.743			120,101				
Other income 32,981 32,981 32,981 22,001 32,981 21,0101 32,981 21,11,104 Net assets released from restrictions: 236,624 321,235 557,859 (557,859) 0 0 0 Total net assets released from restrictions: 273,624 321,235 594,859 (594,859) 0 0 0 0 Total public support and revenue 4,614,459 321,235 594,859 (594,859) 0 6,090,619 4,756,424 Expenses: 70tal public support and revenue 4,614,459 321,235 594,859 (594,859) 0 6,090,619 4,756,424 Expenses: 70tal public support and revenue 4,614,459 321,235 594,859 (594,859) 0 6,090,619 4,756,424 Expenses: 70tal public support and revenue 4,614,458 321,235 89,859 1,154,925 0 6,090,619 4,756,424 Expenses: 70tal program services 2,958,556 138,010 3,096,566 0 3,096,566 3,139,762									
Net assets released from restrictions: 236,624 37,000 321,235 37,000 557,859 37,000 (557,859) (37,000) 0	- ·	32,981		32,981			32,981		
Program 236,624 321,235 557,859 (557,859) 0 0 0 Time 37,000 37,000 (37,000) 0 0 0 0 Total net assets released from restictions 273,624 321,235 594,859 (594,859) 0 6,090,619 4,756,424 Expenses: Program services: Instruction 2,958,556 138,010 3,096,566 0 0 3,096,566 3,139,762 Supporting services: Management and general 853,615 10,083 863,698 863,698 961,475 Fundraising 596,146 16,035 612,181 612,181 550,243 Total supporting services 1,449,761 26,118 1,475,879 0 0 1,475,879 1,511,718 Total expenses 4,408,317 164,128 4,572,445 0 0 4,572,445 4,514,45 0 1,518,174 104,944 Non operating activity: 0 30,308,508 </td <td>Total revenue</td> <td>1,881,293</td> <td>0</td> <td>1,881,293</td> <td>120,101</td> <td>0</td> <td>2,001,394</td> <td>2,111,104</td>	Total revenue	1,881,293	0	1,881,293	120,101	0	2,001,394	2,111,104	
Program 236,624 321,235 557,859 (557,859) 0 0 0 Time 37,000 37,000 (37,000) 0 0 0 0 Total net assets released from restictions 273,624 321,235 594,859 (594,859) 0 6,090,619 4,756,424 Expenses: Program services: Instruction 2,958,556 138,010 3,096,566 0 0 3,096,566 3,139,762 Supporting services: Management and general 853,615 10,083 863,698 863,698 961,475 Fundraising 596,146 16,035 612,181 612,181 550,243 Total supporting services 1,449,761 26,118 1,475,879 0 0 1,475,879 1,511,718 Total expenses 4,408,317 164,128 4,572,445 0 0 4,572,445 4,514,45 0 1,518,174 104,944 Non operating activity: 0 30,308,508 </td <td>N 1 16</td> <td></td> <td></td> <td></td> <td></td> <td></td> <td></td> <td></td>	N 1 16								
Time 37,000 37,000 (37,000) 0 0 Total net assets released from restictions 273,624 321,235 594,859 (594,859) 0 0 0 Total public support and revenue 4,614,459 321,235 4,935,694 1,154,925 0 6,090,619 4,756,424 Expenses: Program services: Instruction 2,958,556 138,010 3,096,566 0 0 3,096,566 3,139,762 Total program services: Comporting services: Total program services: Supporting services: Management and general 853,615 10,083 863,698 863,698 961,475 Fundraising 596,146 16,035 612,181 612,181 550,243 Total supporting services 1,449,761 26,118 1,475,879 0 0 1,475,879 1,511,718 Total expenses 4,408,317 164,128 4,572,445 0 0 <td< td=""><td></td><td>226 624</td><td>224 225</td><td>557.050</td><td>(557.050)</td><td></td><td>0</td><td>0</td></td<>		226 624	224 225	557.050	(557.050)		0	0	
Total net assets released from restictions 273,624 321,235 594,859 (594,859) 0 0 0 Total public support and revenue 4,614,459 321,235 4,935,694 1,154,925 0 6,090,619 4,756,424 Expenses: Program services: Instruction 2,958,556 138,010 3,096,566 0 0 3,096,566 3,139,762 Supporting services: Management and general 853,615 10,083 863,698 863,698 961,475 Fundraising 596,146 16,035 612,181 612,181 510,418 Total supporting services 1,449,761 26,118 1,475,879 0 0 1,475,879 1,511,718 Total expenses 4,408,317 164,128 4,572,445 0 0 4,572,445 4,651,480 Change in net assets from operations 206,142 157,107 363,249 1,154,925 0 1,518,174 104,944 Non operating activity: 0 <td>5</td> <td></td> <td>321,233</td> <td></td> <td></td> <td></td> <td></td> <td></td>	5		321,233						
Total public support and revenue			224 225						
Expenses Program services	Total net assets released from restictions	2/3,624	321,235	594,859	(594,859)		0		
Program services: Instruction 2,958,556 138,010 3,096,566 0 3,096,566 3,139,762 Supporting services: 2,958,556 138,010 3,096,566 0 0 3,096,566 3,139,762 Supporting services: 3,096,566 10 0 3,096,566 3,139,762 Management and general 853,615 10,083 863,698 863,698 961,475 Fundraising 596,146 16,035 612,181 612,181 550,243 Total supporting services 1,449,761 26,118 1,475,879 0 0 1,475,879 1,511,718 Total expenses 4,408,317 164,128 4,572,445 0 0 4,572,445 4,651,480 Change in net assets from operations 206,142 157,107 363,249 1,154,925 0 1,518,174 104,944 Non operating activity: 0 39,508 39,508 182,131 Realized (loss)/gain on investments 0 (2,394) (2,394) 10,679 Total non o	Total public support and revenue	4,614,459	321,235	4,935,694	1,154,925	0	6,090,619	4,756,424	
Program services: Instruction 2,958,556 138,010 3,096,566 0 3,096,566 3,139,762 Supporting services: 2,958,556 138,010 3,096,566 0 0 3,096,566 3,139,762 Supporting services: 3,096,566 10 0 3,096,566 3,139,762 Management and general 853,615 10,083 863,698 863,698 961,475 Fundraising 596,146 16,035 612,181 612,181 550,243 Total supporting services 1,449,761 26,118 1,475,879 0 0 1,475,879 1,511,718 Total expenses 4,408,317 164,128 4,572,445 0 0 4,572,445 4,651,480 Change in net assets from operations 206,142 157,107 363,249 1,154,925 0 1,518,174 104,944 Non operating activity: 0 39,508 39,508 182,131 Realized (loss)/gain on investments 0 (2,394) (2,394) 10,679 Total non o	Expenses:								
Total program services 2,958,556 138,010 3,096,566 0 0 3,096,566 3,139,762 Supporting services: Management and general Fundraising 853,615 10,083 863,698 863,698 961,475 Fundraising 596,146 16,035 612,181 612,181 550,243 Total supporting services 1,449,761 26,118 1,475,879 0 0 1,475,879 1,511,718 Total expenses 4,408,317 164,128 4,572,445 0 0 4,572,445 4,651,480 Change in net assets from operations 206,142 157,107 363,249 1,154,925 0 1,518,174 104,944 Non operating activity: Unrealized gain on investments 0 39,508 39,508 182,131 Realized (loss)/gain on investments 0 0 37,114 0 37,114 192,810 Change in net assets 206,142 157,107 363,249 1,192,039 0 1,555,288 297,754 Transfers (62,293) 62,293	-								
Supporting services: Banagement and general and general prundraising 853,615 by 10,083 be 1612,181 by 161	Instruction	2,958,556	138,010	3,096,566			3,096,566	3,139,762	
Management and general 853,615 10,083 863,698 863,698 961,475 Fundraising 596,146 16,035 612,181 612,181 550,243 Total supporting services 1,449,761 26,118 1,475,879 0 0 1,475,879 1,511,718 Total expenses 4,408,317 164,128 4,572,445 0 0 4,572,445 4,651,480 Change in net assets from operations 206,142 157,107 363,249 1,154,925 0 1,518,174 104,944 Non operating activity: Unrealized gain on investments 0 39,508 39,508 182,131 Realized (loss)/gain on investments 0 (2,394) (2,394) 10,679 Total non operating activity 0 0 37,114 0 37,114 192,810 Change in net assets 206,142 157,107 363,249 1,192,039 0 1,555,288 297,754 Transfers (62,293) 62,293 0 0 0 0 0 0	Total program services	2,958,556	138,010	3,096,566	0	0	3,096,566	3,139,762	
Management and general 853,615 10,083 863,698 863,698 961,475 Fundraising 596,146 16,035 612,181 612,181 550,243 Total supporting services 1,449,761 26,118 1,475,879 0 0 1,475,879 1,511,718 Total expenses 4,408,317 164,128 4,572,445 0 0 4,572,445 4,651,480 Change in net assets from operations 206,142 157,107 363,249 1,154,925 0 1,518,174 104,944 Non operating activity: Unrealized gain on investments 0 39,508 39,508 182,131 Realized (loss)/gain on investments 0 (2,394) (2,394) 10,679 Total non operating activity 0 0 37,114 0 37,114 192,810 Change in net assets 206,142 157,107 363,249 1,192,039 0 1,555,288 297,754 Transfers (62,293) 62,293 0 0 0 0 0 0	Supporting corriects								
Fundraising 596,146 16,035 612,181 612,181 550,243 Total supporting services 1,449,761 26,118 1,475,879 0 0 1,475,879 1,511,718 Total expenses 4,408,317 164,128 4,572,445 0 0 4,572,445 4,651,480 Change in net assets from operations 206,142 157,107 363,249 1,154,925 0 1,518,174 104,944 Non operating activity: 0 39,508 39,508 182,131 Realized (loss)/gain on investments 0 (2,394) (2,394) (2,394) 10,679 Total non operating activity 0 0 37,114 0 37,114 192,810 Change in net assets 206,142 157,107 363,249 1,192,039 0 1,555,288 297,754 Transfers (62,293) 62,293 0 0 0 0 0 0 0 0 0 0 0 0 0 0 0 0 0 </td <td> 0</td> <td>853 615</td> <td>10.083</td> <td>863 698</td> <td></td> <td></td> <td>863 698</td> <td>961 475</td>	0	853 615	10.083	863 698			863 698	961 475	
Total supporting services 1,449,761 26,118 1,475,879 0 0 1,475,879 1,511,718 Total expenses 4,408,317 164,128 4,572,445 0 0 4,572,445 4,651,480 Change in net assets from operations 206,142 157,107 363,249 1,154,925 0 1,518,174 104,944 Non operating activity: 0 39,508 39,508 182,131 Realized (loss)/gain on investments 0 (2,394) (2,394) (2,394) 10,679 Total non operating activity 0 0 37,114 0 37,114 192,810 Change in net assets 206,142 157,107 363,249 1,192,039 0 1,555,288 297,754 Transfers (62,293) 62,293 0 <td></td> <td></td> <td></td> <td></td> <td></td> <td></td> <td></td> <td></td>									
Total expenses 4,408,317 164,128 4,572,445 0 0 4,572,445 4,651,480 Change in net assets from operations 206,142 157,107 363,249 1,154,925 0 1,518,174 104,944 Non operating activity: Unrealized gain on investments 0 39,508 39,508 182,131 Realized (loss)/gain on investments 0 (2,394) (2,394) (2,394) 10,679 Total non operating activity 0 0 37,114 0 37,114 192,810 Change in net assets 206,142 157,107 363,249 1,192,039 0 1,555,288 297,754 Transfers (62,293) 62,293 0 <t< td=""><td></td><td></td><td></td><td></td><td>0</td><td>0</td><td></td><td></td></t<>					0	0			
Change in net assets from operations 206,142 157,107 363,249 1,154,925 0 1,518,174 104,944 Non operating activity: Unrealized gain on investments 0 39,508 39,508 182,131 Realized (loss)/gain on investments 0 (2,394) (2,394) 10,679 Total non operating activity 0 0 37,114 0 37,114 192,810 Change in net assets 206,142 157,107 363,249 1,192,039 0 1,555,288 297,754 Transfers (62,293) 62,293 0 0 0 0 Net assets - beginning (1,464,785) 1,934,679 469,894 614,572 3,115,698 4,200,164 3,902,410	rotal supporting services	1,449,701	20,118	1,473,079			1,473,679	1,311,710	
Non operating activity: Unrealized gain on investments 0 39,508 39,508 182,131 Realized (loss)/gain on investments 0 (2,394) (2,394) 10,679 Total non operating activity 0 0 37,114 0 37,114 192,810 Change in net assets 206,142 157,107 363,249 1,192,039 0 1,555,288 297,754 Transfers (62,293) 62,293 0 0 0 0 0 Net assets - beginning (1,464,785) 1,934,679 469,894 614,572 3,115,698 4,200,164 3,902,410	Total expenses	4,408,317	164,128	4,572,445	0	0	4,572,445	4,651,480	
Unrealized gain on investments 0 39,508 39,508 182,131 Realized (loss)/gain on investments 0 (2,394) (2,394) 10,679 Total non operating activity 0 0 37,114 0 37,114 192,810 Change in net assets 206,142 157,107 363,249 1,192,039 0 1,555,288 297,754 Transfers (62,293) 62,293 0 0 0 0 Net assets - beginning (1,464,785) 1,934,679 469,894 614,572 3,115,698 4,200,164 3,902,410	Change in net assets from operations	206,142	157,107	363,249	1,154,925	0	1,518,174	104,944	
Unrealized gain on investments 0 39,508 39,508 182,131 Realized (loss)/gain on investments 0 (2,394) (2,394) 10,679 Total non operating activity 0 0 37,114 0 37,114 192,810 Change in net assets 206,142 157,107 363,249 1,192,039 0 1,555,288 297,754 Transfers (62,293) 62,293 0 0 0 0 Net assets - beginning (1,464,785) 1,934,679 469,894 614,572 3,115,698 4,200,164 3,902,410	Non operating activity:								
Realized (loss)/gain on investments 0 (2,394) (2,394) 10,679 Total non operating activity 0 0 37,114 0 37,114 192,810 Change in net assets 206,142 157,107 363,249 1,192,039 0 1,555,288 297,754 Transfers (62,293) 62,293 0 0 0 0 Net assets - beginning (1,464,785) 1,934,679 469,894 614,572 3,115,698 4,200,164 3,902,410				0	39,508		39,508	182,131	
Change in net assets 206,142 157,107 363,249 1,192,039 0 1,555,288 297,754 Transfers (62,293) 62,293 0 0 0 0 0 Net assets - beginning (1,464,785) 1,934,679 469,894 614,572 3,115,698 4,200,164 3,902,410	Realized (loss)/gain on investments			0	(2,394)		(2,394)	10,679	
Change in net assets 206,142 157,107 363,249 1,192,039 0 1,555,288 297,754 Transfers (62,293) 62,293 0 0 0 0 0 Net assets - beginning (1,464,785) 1,934,679 469,894 614,572 3,115,698 4,200,164 3,902,410	7,0	0	0	0		0			
Transfers (62,293) 62,293 0 0 0 Net assets - beginning (1,464,785) 1,934,679 469,894 614,572 3,115,698 4,200,164 3,902,410	Change in net assets	206,142	157,107	363,249		0			
Net assets - beginning (1,464,785) 1,934,679 469,894 614,572 3,115,698 4,200,164 3,902,410	Transfers								
					614,572	3,115,698			



STAFF

EXECUTIVE LEADERSHIP

Eric G. Pryor

Talya Westbrook Chief Development Officer

ARTISTIC LEADERSHIP

Alfred Preisser *Theatre Director*

Aubrey Lynch II Dance Director

Yolanda Wyns Music Director

ADMINISTRATIVE STAFF

Claudia Camacho
Executive Assistant to the President

Development Associate

Security Supervisor

Zoe Hoarty Operations Associate & Senior Studio Manager

Director of School &
Community Partnerships

Brand Manager & Graphic Designer

Lara McDonnell Senior Development Associate Alicia Newkirk

Program Coordinator

Security Guard & Fire Safety Director

Natalia Peguero

Yenesi Rodriguez

Cesar Rosario Facilities Technician

IT Director





y @hsanyc



@hsanyc HarlemSchoolArts



FACULTY

HSA MUSIC

Director: Yolanda Wyns

Maria Ahn
Eli Asher
Lucia Bradford
David Burnett
Robert Dellureficio
Donald Eaton
Fima Farberg
Robert Hughes
Charles Jones
Clifford Jones
Jeremy Jordan
Tsyala Khudad-Zade
Elektra Kurtis
Reggie Nicholson
John O'Donnell
Marcus Persiani
Bernard Phillips
Olga Rossales

LaRose Saxon

Major Scurlock Sonelius Smith Beverly Somach Benjamin Sutin

HSA DANCE

Director: Aubrey Lynch II

Jason Bernard
Dajuan Booker
Aisha Brewer
Daniel Catanach
Cecilia Daninthe
Quisha Freeman
Nadedge Hottier
Sonia Jones
Imani Nzingha
Charlotte Perebinosso
Amanda Pope
Quenia Rebeiro
Leyland Simmons
Keon Washington

Kat Wildish Isaac Williams Mateo Wright

Accompanists Adri

HSA THEATRE

Director: Alfred Preisser

Anjolique Coltrane
Tracy Johnson
Khalil Kain
Amanda McDowall
Chris Myers
Jonathan Mesisca
Toni Tai Sterrett
Kaili Turner
C. Kelly Wright

HSA VISUAL ARTS

Director: Adrienne Elise Tarver

Sophia Dawson
Earlicia Gibb
Mari Hirata
Fabiola Jean-Louis
Hosea Johnson
Raymond Jones
Julia Kito-Kirtley
Jamaal Levine
Daniel Lujan
Alissa McKendrick
Alexis Mena
Jonathan Patton
Ghislaine Sabiti
Begonia Santa-Cecilii
Will Vaultz
Shanon Weltman
Devin Wilson